



Technical Support If you need technical support with your BOSS AUDIO product or have questions about its use, please contact us: 800.999.1236 www.BossAudio.com

Due to ongoing product development, specifications are subject to change without notice.

Congratulations on your purchase of the BOSS AUDIO Subwoofer. BOSS AUDIO takes great pride in producing products that look great, sound great, and stand up to the daily rigors applied by audio enthusiasts around the world.









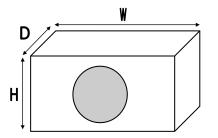
Enclosures

The BE8D will work in both sealed and ported enclosures.

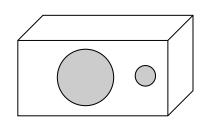
Below you will find the dimensions to make the enclosure to suit the subwoofers needs, it has been designed for maximum output while retaining great sound quality.

The dimensions have already accounted for the volume displacement of the subwoofer, and using 3/4" (19mm) MDF. All dimensions are external.

Enclosure Dimensions



Sealed Dimensions: Height (H) : 10" (254 mm) Depth (D) : 8" (203 mm) Width (W) : 10" (254 mm) Cutout Diameter: 7-1/4" (184 mm)



Ported Dimensions: Height (H) : 11" (279 mm) Depth (D) : 11" (279 mm) Width (W) : 15" (381 mm) Port Diameter : 3" (89 mm) Port Length : 8" (203 mm) Tuning Freq : 50 Hz

BE8D 8" Subwoofer

Dual 4 Ω Voice Coils

600 W Peak Power Handling

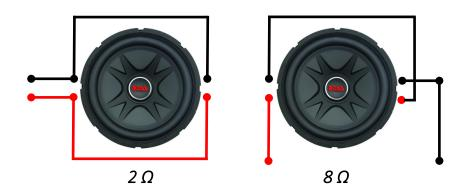
Rubber Surround



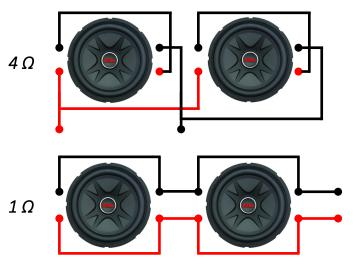
ELITE



Wiring your Subwoofer



Multiple Subwoofers







4



Product Specifications

Impedance	Dual 4 Ω
Resonant Frequency	65 Hz
Qts	0.31
Qms	1.67
Qes	0.38
Vas	0.33 ft³ (9.3 liters)
Xmax	7 mm
Sensitivity (1 W/ 1 m)	90 dB
Peak Power Handling	600 W
Mounting Depth	3-3/4" (95 mm)
Cutout Diameter	7-1/4" (184 mm)